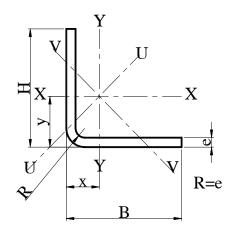
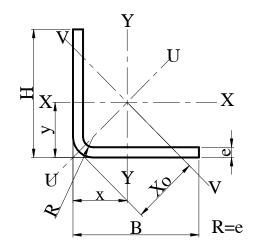
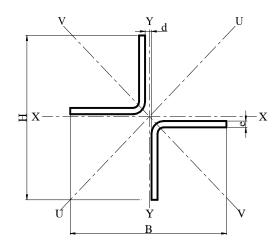
Profiles - What are the formulas to find values for these profiles? (Ax, Ay, Az, Wx, Wy, Wz).



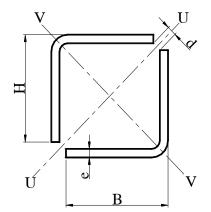
WINGS FOLDED UNEQUAL ANGLES



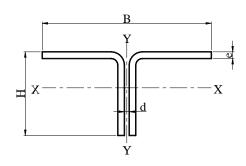
WINGS FOLDED EQUAL ANGLES



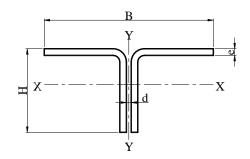
CROSS FOLDED CORNERS



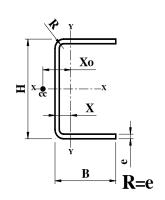
ALAS CAJON FOLDED ANGLES EQUAL

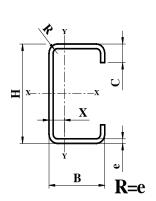


BACK-BACK ANGLE WINGS FOLDED UNEQUAL

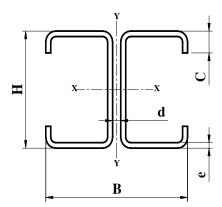


BACK-BACK ANGLE WINGS FOLDED EQUAL





CHANNEL NO WINGS FOLDED stiffened



CHANNEL NO WINGS FOLDED stiffened FOLDED BACK BACK CHANNEL-stiffened ALAS