

Jan 29, 2015 Ashwini, Owais , Ramnath , Totta





Replace-Part Change Order

Why we need to replace part in multiple BOMs:

- Many times, the reason to replace one part with another is due to obsoleting the original part.
- Current part is out of business, e.g. warranty, quality concerns and etc.
- Users might want to reduce costs by using a cheaper part or reduce weight by using a plastic part.

PLM limitation

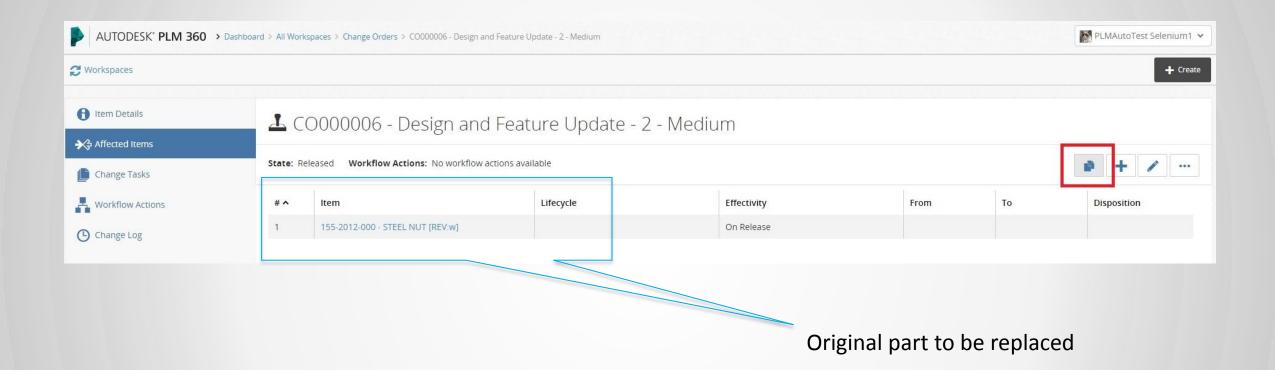
Users have no way to replace a part across multiple BOMs.

Solution

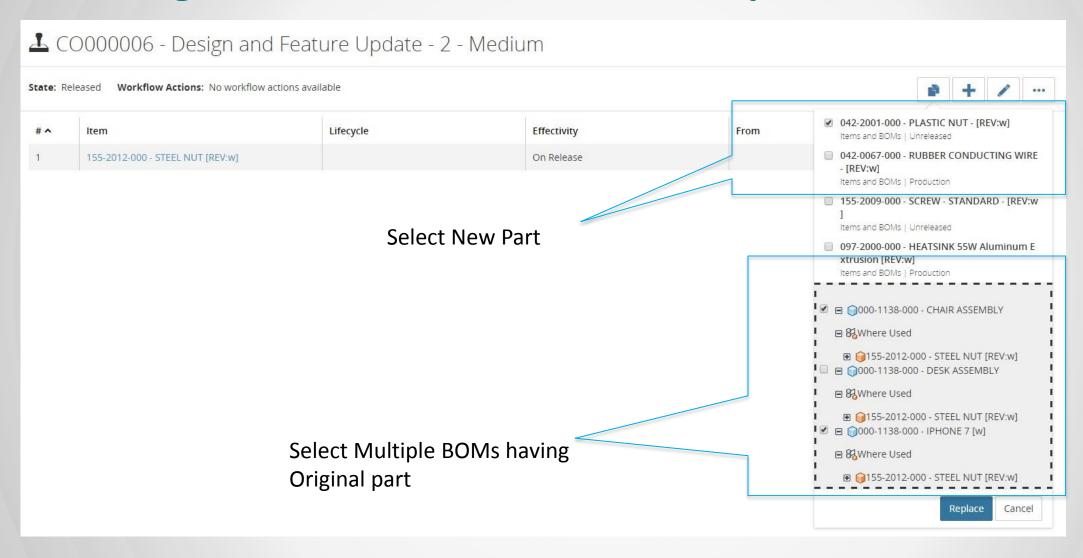
Enhance Change Order to replace a part across multiple BOMs.



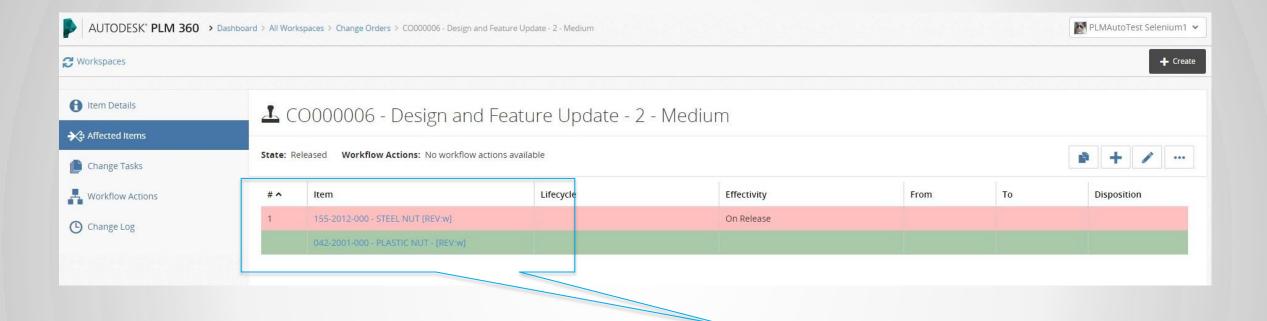
UX Design – Select Parts to Replace



UX Design – Select New Part and Multiple BOMs



UX Design – Affected Items



Shows original part and new part in different colors

Backend Design

<revisioning_WS>_LINKS

WF_REFERENCEID

BOM_LIST

Needs more analysis on this table

WF_ITEM_REFENCE

wf_referenceid

pc_dmsid

item_dmsid

Description

transition_id

override_to_rev

replacement_part_wf_referenceid (New that stores the FROM wf_referenceid)

Is_replacement_wf_from_or_to



Thanks

